

March 24, 2023

1200 New Jersey Ave., SE Washington, D.C. 20590

In Reply Refer To: HSST-1/WZ-433

John Pasakarnis Dicke Safety Products 1201 Warren Ave Downers Grove, IL 60515

Dear Mr. Pasakarnis:

We received your correspondence of December 23, 2021 requesting issuance of a reimbursement eligibility letter under the Federal-aid highway program for the roadside safety system, device, design, product, or hardware (collectively "device") described below. This letter is assigned Federal Highway Administration (FHWA) control number WZ-433.

ELIGIBILITY LETTERS

The FHWA issues Federal-aid reimbursement eligibility letters for new roadside safety devices that are crash tested in accordance with the industry standard of the American Association of State Highway and Transportation Officials (AASHTO) Manual for Assessing Safety Hardware (MASH).

FHWA, the Department of Transportation, and the United States (government) do not regulate roadside safety devices, crash test facilities, or the manufacturing industry. Issuance of eligibility letters is discretionary and provided only as a service to the states. FHWA may, at its discretion, decline to issue, revise, or rescind an eligibility letter. Eligibility letters are only issued by the FHWA headquarters Office of Safety.

Eligibility letters are issued only as notice to the states that a device is eligible for reimbursement under the Federal-aid highway program. They do not establish approval or certification for any other purpose. Issuance of an eligibility letter is not a prerequisite or requirement for state transportation agencies seeking to use Federal-aid funds for roadside safety devices. State agencies may use a device for which an eligibility letter has not been issued and seek Federal-aid reimbursement.

FEDERAL-AID REIMBURSEMENT

The request for issuance of this letter certified the device was crash tested in accordance with the industry standard of AASHTO's MASH. This eligibility letter is based on that certification and the material offered in support of its issuance. The device described below is eligible for reimbursement under the Federal-aid highway program.

Name of system: STF1240 Sign Stand w/ 48in x 48in roll-up sign Type of system: Work Zone Test Level: TL-3 Testing conducted by: Applus IDIADA KARCO Engineering Date of request: December 23, 2021

Information about the device, including material such as the eligibility request, crash test reports, drawings, or images are included in one or more attachment(s) to this letter.

Eligibility letter WZ-433 is inapplicable to devices, optional equipment, alternate materials, or other features that were not crash tested in accordance with AASHTO's MASH.

This letter is issued only for the subject device as crash tested under AASHTO's MASH. Later modification(s) of the device are not eligible for Federal-aid reimbursement under this letter. Notice of later modification(s) should be given to transportation agencies, facility owners, and operators (collectively "agencies").

Agencies should be provided appropriate information about the device's design, installation, maintenance, materials, and mechanical properties.

Issuance of this letter is discretionary, and it may be revised or rescinded at FHWA's discretion. This letter is not a determination of compliance with the Manual on Uniform Traffic Control Devices for Streets and Highways (MUTCD) or ownership of any intellectual property rights.

This eligibility letter is not a determination by the government that a crash involving the subject device will result in any particular outcome. It is limited to only the device's eligibility for Federal-aid reimbursement.

INTELLECTUAL PROPERTY

Issuance of this eligibility letter does not convey property rights of any sort nor any exclusive privilege. This letter is not authorization or consent by the government for the use, manufacture, or sale of any patented or proprietary system, device, design, product, or hardware for which the requester is not the patent owner. Eligibility letters are not an expression of any view, position, or determination by the government as to the validity, scope, or ownership of any intellectual property rights to a specific device. These letters do not grant, impute, suggest, or otherwise establish any ownership, distribution, or licensing rights to the requester. The government expresses no opinion about the intellectual property rights relating to any device for which this or any other eligibility letter is issued.

PUBLIC DISCLOSURE

To prevent any misunderstanding, and as discussed above, this eligibility letter is assigned FHWA control number WZ-433. It should only be reproduced in full with its attachment(s). This letter and the material offered by the requester supporting its issuance is public information. All eligibility letters and supporting material are subject to public disclosure under the Freedom

of Information Act (FOIA). Eligibility letters are available to the public at <u>https://safety.fhwa.dot.gov/roadway_dept/countermeasures/reduce_crash_severity/</u>.

If you have any questions please contact Aimee Zhang at <u>Aimee.Zhang@dot.gov</u>.

Sincerely,

Jacken - Grove

Amy Jackson-Grove Acting Director, Office of Safety Technologies Office of Safety

Enclosures

Version 10.0 (05/16) Page 1 of 4

Request for Federal Aid Reimbursement Eligibility of Highway Safety Hardware

	Date of Request:	December 23, 2021		New	○ Resubmission
	Name: John Pasakarnis				
nitter	Company:	Dicke Safety Products			
mit	Address:	1201 Warren Avenue, Downers Grove, IL 60515			
Subn	Country:	United States of America			
	To:	Michael S. Griffith, Director FHWA, Office of Safety Technologies			

I request the following devices be considered eligible for reimbursement under the Federal-aid highway program.

Device & Testing Criterion - Enter from right to left starting with Test Level !					
System Type	Submission Type	Device Name / Variant	Testing Criterion	Test Level	
'WZ': Crash Worthy Work Zone Traffic Control Devices	 Physical Crash Testing Engineering Analysis 	STF1240 with 48" x 48" Roll-Up Sign	AASHTO MASH	TL3	

By submitting this request for review and evaluation by the Federal Highway Administration, I certify that the product(s) was (were) tested in conformity with the AASHTO Manual for Assessing Safety Hardware and that the evaluation results meet the appropriate evaluation criteria in the MASH.

Individual or Organization responsible for the product:

Contact Name:	John Pasakarnis	Same as Submitter 🔀		
Company Name:	Dicke Safety Products	Same as Submitter 🔀		
Address:	1201 Warren Avenue, Downers Grove, IL 60515	Same as Submitter 🔀		
Country:	United States of America	Same as Submitter 🔀		
Enter below all disclosures of financial interests as required by the FHWA `Federal-Aid Reimbursement Eligibility Process for Safety Hardware Devices' document.				
Dicke Safety Products is the manufacturer and marketer of device.				
Applus IDIADA KARCO Engineering, LLC (IDIADA KARCO) is an independent research and testing laboratory having no affiliation with any other entity. IDIADA KARCO is actively Involved In data acquisition and compliance/certification testing for a variety of government agencies and equipment manufacturers. The principals and staff of IDIADA KARCO have no past or present financial, contractual or organizational interest in				

principals and staff of IDIADA KARCO have no past or present financial, contractual or organizational interest in any company or entity directly or indirectly related to the products that KARCO tests. If any financial interest should arise, other than receiving fees for testing, reporting, etc., with respect to any project, the company will provide, In writing, a full and immediate disclosure to the FHWA.

PRODUCT DESCRIPTION

New Hardware or Significant Modification	Modification to
Significant Modification	^C Existing Hardware

Product Description of STF1240 with 48" x 48" Roll-Up Sign

(Reference Drawing: STF1240)

The STF1240 is a work-zone traffic control device used to display traffic control signs.

Further Description:

The DICKE Safety Products STF1240 device utilized a 48.0 in. (1.2 m) square vinyl roll-up sign mounted at a height of 18 in. (457 mm) measured to the bottom corner of the sign. The device has a total weight of 41.0 lbs (18.6 kg). The STF1240 sign stand consists of a telescoping mast and base assembly. The telescoping mast consists of a top mast and bottom mast. The top mast is constructed of 1.00 in. (25 mm) aluminum tube and the bottom mast is constructed of 1.25 in. (32 mm) square aluminum tube. The vinyl roll-up sign is mounted to the mast via a fiberglass cross brace constructed of 1.25 in. (32 mm) wide fiberglass. The mast is mounted to the base assembly via two (2) 0.38 in. (10 mm) diameter bolts and nuts. The base assembly consists of a base top, and four (4) steel legs. The four (4) steel legs are constructed of square steel tubing with a dual upright spring system. In the deployed state, the legs have a footprint that measures 73 in. (1.9 m) by 51.0 in. (1.3 m).

CRASH TESTING

By signature below, the Engineer affiliated with the testing laboratory, agrees in support of this submission that all of the critical and relevant crash tests for this device listed above were conducted to meet the MASH test criteria. The Engineer has determined that no other crash tests are necessary to determine the device meets the MASH criteria.

Engineer Name:	ngineer Name: Antonio Reyes		
Engineer Signature:	Antonio Reyes		ed by Antonio Reyes 2.01 12:32:57 -08'00'
Address:	9270 Holly Road, Adelanto, CA 92301		Same as Submitter 🗌
Country:	United States of America		Same as Submitter 🔀

A brief description of each crash test and its result:

Required Test	Narrative	Evaluation
Number	Description	Results
3-70 (1100C)	Designed to evaluate the ability of a small vehicle to activate any breakaway, fracture, or yielding mechanism. Is considered optional for work-zone traffic control devices weighing less than 220 lbs (100 kg). The as-tested device weighed 41.0 lbs (18.6 kg) and therefore Test 70 was not performed.	Non-Relevant Test, not conducted

Version 10.0 (05/16)

Page	3	of 4	
i ayc	J		

		Page 3 of 4
Required Test Number	Narrative Description	Evaluation Results
3-71 (1100C)	An 1100C test vehicle approached the test article at a nominal speed of 62 mph. The first STF1240 with 48" x 48" roll-up sign device was oriented at 0° and was impacted at a velocity of 63.49 mph (102.17 km/h). Upon impact, the STF1240 deformed in a predictable manner and the occupant compartment was not penetrated. The deformations 0.0 in. (0 mm) were within MASH limits. The second device was oriented at 90° and was impacted at a velocity of 60.72 mph (97.72 km/h). Upon impact, the STF1240 deformed however, the occupant compartment was not penetrated and the deformations 0.0 in. (0 mm) were within MASH limits. The STF1240 with 48" x 48" roll-up sign met all the requirements for MASH Test 3-71.	PASS
3-72 (2270P)	An 2270P test vehicle approached the test article at a nominal speed of 62 mph. The first STF1240 with 48" x 48" roll-up sign device was oriented at 0° and was impacted at a velocity of 64.05 mph (103.10 km/h). Upon impact, the STF1240 deformed however, did not yield. The occupant compartment was not penetrated and the deformations 0.0 in. (0 mm) were within MASH limits. The second device was oriented at 90° and was impacted at a velocity of 62.50 mph (100.59 km/h). Upon impact, the STF1240 sign deformed however, did not yield. The roll-up did detach from the sign holder however, the occupant compartment was not penetrated and the deformations 0.0 in. (0 mm) were within MASH limits. The STF1240 with 48" x 48" roll-up sign met all the requirements for MASH Test 3-72.	PASS

Full Scale Crash Testing was done in compliance with MASH by the following accredited crash test laboratory (cite the laboratory's accreditation status as noted in the crash test reports.):

Version 10.0 (05/16)

Page	4	of	4
------	---	----	---

Laboratory Name:	Applus IDIADA KARCO Engineering, LLC.		
Laboratory Signature:	Antonio Reyes	· · · ·	ed by Antonio Reyes 2.01 12:31:54 -08'00'
Address:	9270 Holly Road, Adelanto, CA 923	301	Same as Submitter 🗌
Country:	United States of America		Same as Submitter 🔀
Accreditation Certificate Number and Dates of current Accreditation period :	TL 371: July 1, 2019 - July 1, 2022		

Submitter Signature*: John Pasakarnis

Submit Form

ATTACHMENTS

Attach to this form:

- 1) Additional disclosures of related financial interest as indicated above.
- 2) A copy of the full test report, video, and a Test Data Summary Sheet for each test conducted in support of this request.
- 3) A drawing or drawings of the device(s) that conform to the Task Force-13 Drawing Specifications [Hardware Guide Drawing Standards]. For proprietary products, a single isometric line drawing is usually acceptable to illustrate the product, with detailed specifications, intended use, and contact information provided on the reverse. Additional drawings (not in TF-13 format) showing details that are relevant to understanding the dimensions and performance of the device should also be submitted to facilitate our review.

FHWA Official Business Only:

Eligibility Letter		
Number	Date	Key Words

MASH 2016 Test 3-71 Summary


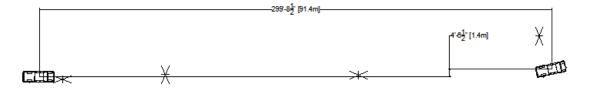


Figure 2: Summary of Test 3-71

MASH 2016 Test 3-72 Summary

 O° CIA
 90° CIA

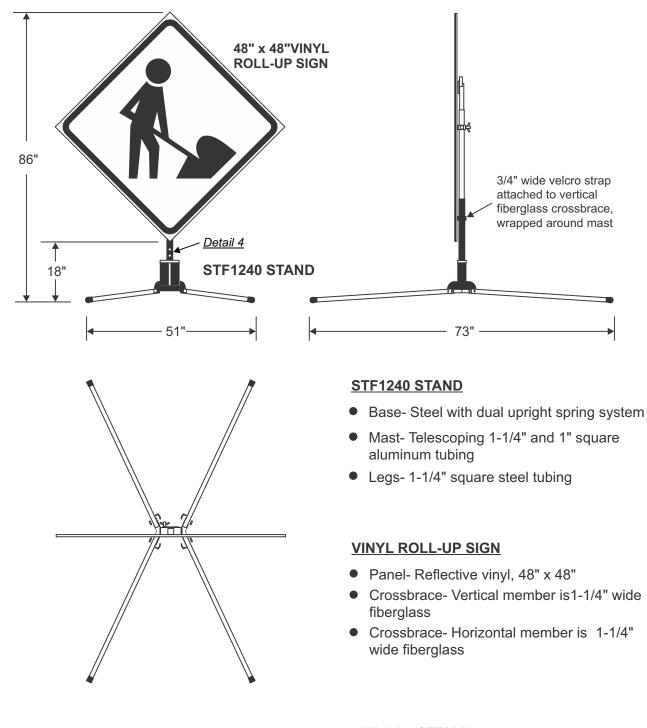
 Image: Second stream of the second stream



General Information	Impact Conditions	Occupant Risk
Test AgencyApplus IDIADA KARCO	Impact Velocity Device 164.05 mph (103.10 km/h)	Longitudinal OIVNot Applicable*
Test Number	Impact Velocity Device 262.50 mph (100.59 km/h)	Lateral OVNot Applicable*
Test Designation 3-72	Device 1 Angle0.0°	Longitudinal RANot Applicable*
Test Date 1/14/21	Device 2 Angle90.0°	Lateral RANot Applicable*
	Location / Orientation Device 1 20.0 in. (508 mm) From Vehicle	THIVNot Applicable*
Test Article	Centerline on Passenger Side	PHDNot Applicable*
Name / ModelSTF1240 w ith 48" x 48" Roll-Up Sign	Location / Orientation Device 2 18.5 in. (469 mm) From Vehicle	ASINot Applicable*
TypeWork-Zone Device	Centerline on Driver Side	
Device Height 7.2 ft. (2.2 m)	Device 1 Kinetic Energy 634.9 kip-feet (860.8 Kilojoules)	Test Article Deflections
Key Elements STF1240 Stand, Vinyl Roll-Up Sign	Device 2 Kinetic Energy 653.7 kip-feet (886.3 Kilojoules)	0° Sign Debris Field (longitudinal) 218.8 ft. (66.7 m)
Road SurfaceSmooth, clean concrete	Exit Conditions	0° Sign Debris Field (lateral) 22.6 ft. (6.9 m)
	Device 1 Exit Velocity 62.89 mph (101.2 km/h)	90° Sign Debris Field (longitudinal) 172.9 ft. (52.7 m)
Test Vehicle	Device 2 Exit Velocity 61.60 mph (99.13 km/h)	90° Sign Debris Field (lateral) 2.3 ft. (0.7 m)
Type / Designation	Vehicle Resting Position 299.9 ft. (91.4 m) Downstream	Vehicle Damage
Year, Make, and Model2016 RAM 1500	4.6 ft. (1.4 m) Left	Vehicle Damage Scale12-FC-1
Curb Mass5,147.8 lbs (2,335.0 kg)	Vehicle StabilitySatisfactory	CDC12FDEN1
Test Inertial Mass5,005.5 lbs (2,270.5 kg)	0° - Maximum Roll Angle Did Not Exceed 75°	Maximum Deformation (0°)(0.0 in.) 0 mm
Gross Static Mass5,005.5 lbs (2,270.5 kg)	0° - Maximum Pitch AngleDid Not Exceed 75°	
* Not Applicable, device weighs less than 220 lbs (100 kg)	90° - Maximum Roll AngleDid Not Exceed 75°	Maximum Deformation (90°)(0.0 in.) 0 mm
	90° - Maximum Pitch Angle Did Not Exceed 75°	

Figure 2 Summary of Test 3-72

STF1240



Weight: STF1240

Sign	6.50 lb.
Sign Stand	34.50 lb.
Total	41.00 lb.



DICKE SAFETY PRODUCTS



Illinois - 1201 Warren Avenue • Downers Grove, IL 60515 • Ph: 630.969.0050 • Fax: 630.969.3973 Oregon - 1845 Anunsen Street, N.E. • Salem, OR 97301 • Ph: 800.333.5641 • Fax: 503.364.0340